Sample Pages from

Celebrate Thanksgiving

by Charlene Notgrass

Copyright © Notgrass Company. All rights reserved.

To order your copy visit www.notgrass.com or call 1-800-211-8793.

Celebrate Thanksgiving

Design and Content by Charlene Notgrass

Copyright © 2007, 2011 Notgrass Company

ISBN 978-1-60999-058-9

Notgrass History, the copyright owner, hereby grants to the original purchaser of this digital file access to that file for the exclusive use of the purchaser's household. The original purchaser may print or cause to have printed copies of the file for use only by members of the purchaser's household.

This permission may not be sold, loaned, or otherwise transferred to another person or household. No part of this material may be distributed to others in electronic, audio, print, or any other format. If you are using this material in a classroom or other group setting, each family needs to purchase a separate license.

Scripture taken from the NEW AMERICAN STANDARD BIBLE®, Copyright © 1960, 1962, 1963, 1968, 1971, 1972, 1973, 1975, 1977, 1995 by The Lockman Foundation. Used by permission.



275 Old Gainesboro Hwy. Cookeville, TN 38501 1-800-211-8793 notgrass.com

Contents

How to Use Celebrate Thanksgiving

Thanksgiving Lessons
Lesson 1
Who Were the Pilgrims?
Psalm 1004
Prepositional Phrases in Psalm 100
Lesson 2
The Pilgrims of the Plymouth Colony and their Native American Neighbors6
Learning About Corn
A Prayer of Thanksgiving
Lesson 3
Two Plymouths: One in England10
And One in Massachusetts12
Lesson 4
A Gathering of Pilgrims and Native Americans in 162114
An Artist's View of the Feast15
God Gives the Harvest — Genesis 8:2216
Learning About Cranberries16
Lesson 5
The Thanksgiving Holiday Began in New England18
A Thanksgiving Hymn19
God's Word Teaches About Being Thankful20
Lesson 6
Thanksgiving During the American Revolution22
Our Thanksgiving Celebration24
Learning About Pumpkins25

Lesson 7	
Early Presidents Proclaim Days of Thanksgiving	
Thanksgiving Nouns	
A Cornucopia of Blessings	
Lesson 8	
Lydia Maria Child Writes a Thanksgiving Favorite	
A Boy's Thanksgiving Day	
Thankful Words	
Overflowing with Thanksgiving – Colossians 2:6-7	
Lesson 9	
Thanksgiving Becomes an Official National Holiday	
Thanksgiving in Magazines	35
A Civil War Thanksgiving	
A Soldier's Letter Home	
Lesson 10	
Thanksgiving During the Late 1800s	
Our Thanksgiving Scene	
Thanksgiving Football	40
Lesson 11	
Room for All at Our Table of Thanksgiving	42
Love God and Love Your Neighbor — Matthew 22:34-40	45
Lesson 12	
Thanksgiving in the Early 1900s	46
Pilgrim Costumes	48
Lesson 13	
The Thanksgiving Turkey	50
Lesson 14	
The Fourth Thursday of November	
Turkeys and Presidents	
Parades on Thanksgiving Day	
How God Gives Us Our Thanksgiving Dinner	56

Lesson 15	
Remembering	
and Looking Ahead	
to Future Generations	
Fun with Thanksgiving Trivia	61
Thanksgiving Crafts	
Thanksgiving Place Cards	65

Thanksgiving Place Cards	65
Thanksgiving Recipe Cards	66
Thanksgiving Cards	67
A Hand Print Turkey	68
Fall Creation Arrangement	69
A Cookie and Candy Turkey	70
An Heirloom Tablecloth	71
Traditional Designs for Thanksgiving Projects	72
Some Fun Designs for Thanksgiving Projects	73

Thanksgiving Scrapbook	75
------------------------	----

Answer Key	89
------------	----

How to Use Celebrate Thanksgiving

Thanksgiving brings to mind Pilgrims and Native Americans, turkey and pumpkin pie, football games and going to Grandma's house — and most importantly, giving thanks to God for His blessings. Why do we celebrate this annual holiday in America? This study explores answers to this question.

What's included in Celebrate Thanksgiving?

- Fifteen lessons of four pages each in which students discover information about Thanksgiving. The lessons explore history, geography, Bible study, art, poetry, grammar, creative writing, character, science, traditions, and thinking skills.
- Craft instructions for seven projects.
- A Thanksgiving scrapbook.

How long does it take to complete this curriculum?

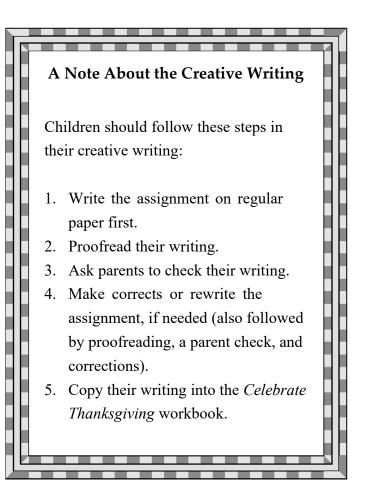
Each lesson takes about 30 minutes to an hour. Here are three possible schedules: Complete one lesson per day (Monday through Friday) beginning three full weeks before the week of Thanksgiving. During the week of Thanksgiving, complete craft projects and the scrapbook.

Complete one lesson per day (Monday through Friday) beginning three full weeks before the week of Thanksgiving and do one or two craft projects each week. During the week of Thanksgiving, complete more craft projects and the scrapbook.

Complete one lesson every other day (Monday through Friday) beginning six full weeks before the week of Thanksgiving and do one craft project each week, including the week of Thanksgiving. Complete the scrapbook during Thanksgiving weekend. **Note:** The heirloom table cloth must be completed during your Thanksgiving celebration. See page 71 for details.

How can I make the study even more memorable?

Costumes. Use your imagination to come up with some Pilgrim costumes. You don't have to make anything elaborate. We have found really great costume components at thrift stores. Sew some white ribbon on a white handkerchief and you have an instant bonnet. On the other hand, older children might really enjoy sewing costumes for



themselves and their younger siblings. Your children could wear the costumes on Thanksgiving Day, on some special occasion, or, if it is not too distracting, wear them every day while they study *Celebrate Thanksgiving*.

Make-believe. You can pretend to sail on the *Mayflower*. Write *Mayflower* on a piece of paper and tape it to the headboard of a big bed (or have one of your children draw the *Mayflower* and make a nice poster). Find some good library books about Pilgrims. While you are studying *Celebrate Thanksgiving*, spend some time each day reading on the bed. Explain to your children that the bed is the *Mayflower* and that you



are going to experience living in really tight quarters, like the Pilgrims did while on their "ship." Have your children think about how long the Pilgrims had to travel to get to their new home in America.



One year our family had fun making costumes. John, Mary Evelyn, and Bethany wore their costumes to a homeschool Thanksgiving program.

More make-believe. Get a blue sheet and a toy plastic boat. Pretend that the boat is the Mayflower and it is being tossed by the waves of the Atlantic Ocean. Simply have your family gather around and hold the sheet by the corners and sides. Put the boat in the middle and gently toss it up and down.

I really love Thanksgiving. It has long been a favorite holiday for me. Perhaps one reason is that in 1975 when my husband Ray and I had been married not quite a year, I had to work on the Friday after Thanksgiving, so I called my Mama Sue (my Daddy's mother) and asked her how to make turkey and dressing. At the ripe old age of 21, I cooked my first turkey. I was hooked! I love to *Celebrate Thanksgiving*! I hope you enjoy it, too.


Charlene Notgrass



This Pilgrim couple has been part of our Thanksgiving celebration since the early 1980s.

Learning about Pumpkins

Pumpkin is still an important part of the American Thanksgiving feast. The pumpkin plant is native to North America. These plants are members of the gourd family. They grow on **vines** that produce green **leaves**, large yellow-orange **flowers**, thin green **tendrils**, and pumpkins, which is the fruit of the pumpkin vine. The outside of the pumpkin is called the **shell**. The shell has two parts: the thin outer rind (or skin)



Lesson 8 – History, Poetry, Puzzles, Bible Study, Writing Sentences

Lydia Maria Child Writes a Thanksgiving Favorite



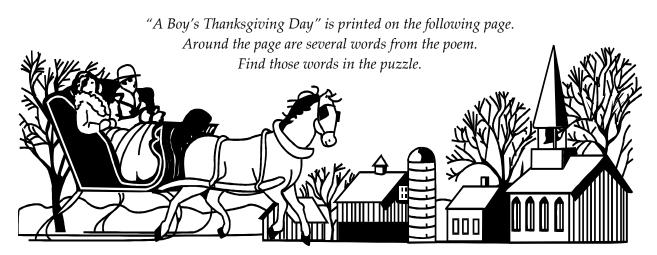
Lydia Maria Child

Lydia Maria Francis was born in 1802 in Medford, Massachusetts. Medford is the fourth oldest English settlement in the United States and one of the towns Paul Revere rode through when he announced that the British were coming during the American Revolution. Maria was taught at home, at a dame school, and at a women's seminary.

When Maria grew up, she wrote the novel **Hobomok** and founded a children's magazine called *Juvenile Miscellany*. She later married David Lee Child and continued to write. One of the books she wrote was **The Frugal Housewife**, an

advice book for women. David and Maria worked in the abolitionist movement. Before the Civil War, abolitionists worked to free African American slaves. Lydia Maria Child also worked to help American women receive the right to vote.

In 1844, Lydia Maria Child published **Flowers for Children**, which included "A Boy's Thanksgiving Day." It has become America's most famous Thanksgiving song.



hou	A Boy's Thanksgiving Day							lurrah		
white 🚖	Over the river and through the wood, To Grandfather's house we go.	G R	P U	T H	O U	E R	S R	D A	A H	S₩
Wh	The horse knows the way to carry the sleigh Through the white and drifted snow.	A	_	Α		В	В	Y	0	bells
₩5	mough the white the united show.	Ν	Р	Ν	Т	R	0	Т	U	∑ ⊷
	Over the river and through the wood –	D	K	K	C	C	C	Н	S	hc
Day	Oh, how the wind does blow!	Μ	Ι	S	Ν	0	W	0	Ε	hound
₩6	It stings the toes and bites the nose, As over the ground we go.	0	Ν	G	Α	Т	Ε	U	D	
		T	R	Ι	V	Ε	R	Ν	Ε	y ₩
over	Over the river and through the wood,	H	0	V	E	R	F	D	F	pu
₩5	To have a first-rate play.	E	G	I	W	H	I F	Т	E	pudding
_	Hear the bells ring, "Ting-a-ling-ding!" Hurrah for Thanksgiving Day!	R S	C A	N G	0 0	S I	E F	H I	H F	ng
ner	0 0 5	G	A P	G U	D	ı D	г I	ı N	г G	y **
Grandmother's	Over the river and through the wood	R	T	L	и Г	P	T	L	U I	ß
upu	Trot fast, my dapple-gray! Spring over the ground, like a hunting hound!	A	у В	Ē	, L	L	, S	Ē	, K	сар
Jrai	For this is Thanksgiving Day.	Ν	A	L	L	L	L	L	L	S₩
\cup		D	R	Ι	F	Т	Ε	D	S	pu
₩6	Over the river and through the wood,	F	Ν	Μ	Μ	Μ	Μ	Μ	Т	pumpkin
se	And straight through the barn yard gate. We seem to go extremely slow,	Α	Ν	Р	L	A	Y	Ν	Ι	okin
nose	It is so hard to wait!	Т	Q	Α	W	Q	Α	W	Ν	∑ ₩
# []		H	0	R	S	Ε			G	_
₩	Over the river and through the wood $-$	E		В				N		trot i
toes	Now Grandmother's cap I spy! Hurrah for the fun! Is the pudding done?	R	C	V		C		B	C	S **
	Hurrah for the pumpkin pie!	S		E				Y		
80 •		Q	W	E	R	1	Y	0	Ι	barn
ı ال	stings 🚓 horse 🚓 sleigh 🚓 sno	W	\$	۲	NOC	od		I 1	rive	er 📥

🖨 Grandfather's 🚔 play 🖨 Thanksgiving 🚔 gate 🚔 drifted 🚔

house

bells 🖨 hound 去 pudding 去 cap 去 pumpkin 去 trot 去 barn

Hurrah 🖨

31

Lesson 11 – History, Bible Study, Creative Writing, Puzzle

Room for All at Our Table of Thanksgiving

Everyone in the world is an immigrant or the descendant of an immigrant. First, God sent Adam and Eve out of the Garden of Eden and later He scattered many people at the Tower of Babel. In Acts 17:26 Paul told people in Athens, Greece, that God "...made from one, every nation of mankind to live on all the face of the earth, having determined their appointed times, and the boundaries of their habitation..."

James, John, Joseph, and Fletcher Harper were publishers during the 1800s. Harper and Brothers began publishing magazines, such as **Harper's New Monthly**



This illustration from the November 20, 1869 issue of Harper's Weekly depicts men, women, and children from many nations. Uncle Sam is carving a turkey. The centerpiece states "Self-Government; Universal Suffrage." The artist is Thomas Nast, whose drawing of Santa Claus has been a major influence on the American celebration of Christmas.



This illustration from the November 29, 1884 issue of Harper's Weekly is entitled, "Castle Garden — Their First Thanksgiving Dinner." Castle Garden was the first stop for immigrants coming into New York City before Ellis Island was built in 1892. Courtesy of the Library of Congress.

Magazine (1850, pictured on page 41), **Harper's Weekly** (1857), and **Harper's Bazar** (1867, William Randolph Hearst later bought this periodical and added another "a" to Bazar). **Harper's Weekly** helped readers consider the plight of immigrants. Note the illustrations on these two pages. Today many Americans reach out to homeless people and others in need on Thanksgiving Day by providing them with a special Thanksgiving meal.

Copy Matthew 25:35.